M43E

Ultrasound Compatible Lumbar Puncture/ Epidural Simulator

Lumbar puncture training with ultrasound guidance

Anatomically correct puncture block offers excellent ultrasound images







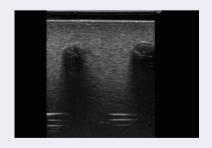
FEATURES

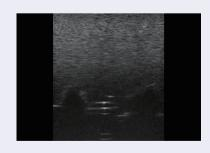
- 1 | Durable and replaceable parts for repetitive practice
- 2 | Adjustable to an upright or lateral position.
- 3 | Translucent block makes the needle trace visible.
- 4 | Interchangeable parts for other landmark and fluoroscopic procedure training

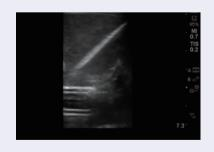
SKILLS

- | Ultrasound-guided lumbar puncture
- | Ultrasound-guided epidural anesthesia
- | CSF collection and CSF pressure measurement









DESCRIPTIONS

SPECIFICATIONS Size: W33 x D21 x H30 cm W13 x D8.3 x H11.8 inch

SET INCLUDES

- 1 lumbar region model
- ultrasound lumbar puncture/epidural block
- 1 ultrasound lumbar region skin cover 2 lumbar region support bases
- (upright position / lateral position)
- 1 irrigation bag
- syringe
- stand for irrigation bag
- instruction manual

MATERIALS Soft resin, polyurethane elastomer Latex free

REPLACEMENT PARTS

11348-190 ultrasound lumbar puncture /epidural block

11348-230 ultrasound lumbar region skin cover for M43E

RECOMMENDED DEVICES Ultrasound machine and needles are not included.





