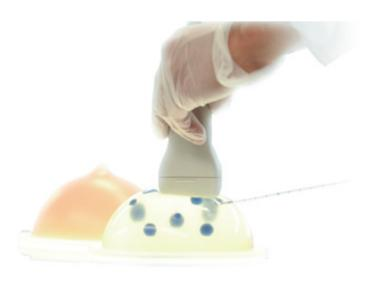
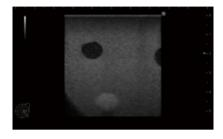


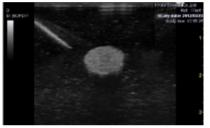
Ultrasound-Guided Breast Biopsy Phantom

Enhance confidence in performing safe and accurate breast biopsies

Combine two types of breast phantoms for step-by-step development of skills in needle biopsy







FEATURES

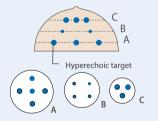
- 1 | Fine Needle Aspiration Biopsy (FNAB), Core Needle Biopsy (CNB) and Mammotome biopsy can be performed under ultrasound guidance.
- 2 | Realistic breast tissues that simulate the softness and resistance of the mammary gland.
- 3 | Targets are colored to confirm successful sampling.
- 4 | Targets are embedded in three levels for training in needle access in different angles and depth.
- 5 | Transparent and opaque phantoms provide level variations.
- 6 | Inexpensive and disposable for multiple attempts.

SKILLS

| Hand-eye coordination in ultrasound biopsy | Localization of targets under ultrasound guidance | Sampling of target

KEY FEATURES **Basic (Transparent)** Hand-eye coordination

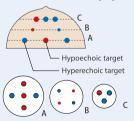




Advanced (Opaque)

Acquisition of skills in safe and reliable needle biopsy





DESCRIPTIONS

SPECIFICATIONS

Weight: 700g/ 1.5 lbs Size: 16 dia. x H8 cm/ 6.3 dia. x H3.2 inch

SET VARIATIONS

Duo set: 11387-000 transparent + opaque type Transparent set: 11387-100 1 pair of transparent type Opaque set: 11387-200 1 pair of opaque type

MATERIALS Hydrogel Latex free

REPLACEMENT PARTS

RECOMMENDED DEVICES

* Ultrasound scanner is not included.





